Garden 2017

Overflowing closets, cupboards and drawers?

Tradition holds that the chore of cleaning out your home should be done in the spring; we're all familiar with the routine of de-junking closets and scrubbing cupboards. But it can seem as though the job is never done if your storage space is poorly organized and your cupboards are always overflowing. If this is finally the year you're setting your mind to get rid of the mess, here are a few tips to help you.

First of all, try not to let your feelings get in the way. Remember that the goal is to make your closets, cupboards and drawers visually appealing when open and much easier to access. Start by placing everything that needs sorting out in the middle of the floor of a room that doesn't get much use. Ask yourself the following questions about each item:

Is it in good condition?

Do I have other, identical objects?

Was it stored in the right place?

Is it useful to me?

Does it have sentimental value?

If an object is broken and can't be repaired, throw it out immediately. Put it in the garbage or take it to a recycling centre. An object is no longer useful or you never use it? Give it to someone who needs it more than you. You have two or more identical items? Keep the one you feel is in the best condition. An object was stored in the wrong place? Simple! Put it in the right place.

Sentimental value

Are you brought to tears at the thought of getting rid of a trinket that reminds you of your grandmother? Then ask yourself why you keep it hidden away in a closet. If you can't bring yourself to get rid of it, give it pride of place in your home instead. On the other hand, if hundreds of youthful love letters are cluttering up half your closet, you could always scan them and store them on a CD so they take up less space.

One out of two

Of course, it can be difficult to get rid of items that you think are still useful or ones that bring back good memories. However, you can make it easier on yourself by using the "one out of two" trick. With this approach, you keep one out of any two items you're hesitating over, whether they're items of clothing, books, photographs, toys or decorations. That way, you only keep those that really matter to you.

One thing's for sure: decluttering closets, cupboards and drawers will lift a weight off your shoulders. Are you ready for the big spring sorting?

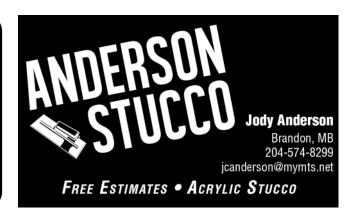


INGREASE THE LIFE OF YOUR TREES!

OWNER/OPERATOR MES BARRY

Moosomin 306-435-2982 • 306-434-7371







BASEMENT FLOORS, GARAGE FLOORS & ICF GRADE BEAMS.

CALL NOW FOR BOOKINGS

JIM VAN MEER

OVER 25 YEARS OF CONCRETE EXPERIENCE

BUSINESS

CEIL 306-435-9145



Phone: 306-435-2792 Cell: 306-435-6696 Box: 1841, Moosomin, SK SOG 3N0

Travis Holmstrom

Journeyman Carpenter

- **New Home** Builds
- Renovations
- Shop & Farm Buildings
- Decks & Patios

A&H Contracting

Moosomin, SK **Interior & Exterior Home Renovations**

Cell: 306-435-7255 • Home: 306-435-2158 Email: alexgray55@email.com

Alex & Heather Gray

Doing it right



Moosomin Mini Mall • Moosomin, SK 306-435-3919

- Fountains
- Patio Furniture
- Lawn Ornaments
- SICO & RONA Paint & Stain
- Lawn & Garden Supplies
- Planters
- BBQs
- Purified Water
- Workwear and Safety Wear
- Propane Tank **Exchange Program**

AND SO MUCH MORE!

Hours: Monday - Friday 8:30 a.m. - 6 p.m. / Saturday 9 a.m. - 5 p.m.

Stop in and let our friendly staff help you!

CHECK US OUT AT WWW.RONA.CA **LOCALLY OWNED AND OPERATED**



Bonkowski Enterprises Inc. 306-435-8008

SPRING SPECIALS ON METAL ROOFING

- Specializing in **Continuous Metal Roofing** Siding Systems
- Custom Metal Flashings
- No exposed fasteners to leak
- Quality Workmanship
- · Several colors to choose from



C B Excavating & Spraying TY) **Hydraulic Excavator Skid Steer Industrial Weed Control Residential Weed Control Mosquito & Biting Fly Tandem Gravel Truck** Box 338 • Rocanville, SK Clint Birkenshaw - Owner/Operator 306.435.9954 cbx2@me.com

MARGETTS CONSTRUCTION

- SAND
- ROCK
- GRAVEL
- TOPSOIL





Serving Southeast Saskatchewan & Southwest Manitoba

WE DO PRESSURE WASHING!

Houses, Driveways,

Barns etc.

WE BUILD DECKS! **LANDSCAPING**

Call 306-435-8053

SERVICES

Five tips for a healthier home

1. ELIMINATE DUST

Dust contains a variety of contaminants that can harm the health of your family, especially children and people with asthma. That is why vacuuming, dusting furniture and cleaning bedding thoroughly should be done on a regular basis. A tip to remember: to eliminate as much dust as possible from a carpet, vacuum each square metre of surface for at least one minute.

2. THROW OUT EXPIRED FOOD PRODUCTS

Inspect the contents of your fridge and freezer twice a month and throw out any food products that have passed their expiry date. By the way, did you know that most meat should be eaten within eight months of freezing? When it comes to your fridge, it is best not to wait for bad smells to show up before you clean.
3. USE AIR PURIFYING PLANTS

Whether you have a green thumb or not, stock up on plants that are known to improve the air quality in homes. Here are the best choices:

- Spathiphyllum, an elegant plant that produces pretty white flowers.
- Sansevieria, commonly called "mother-in-law's
- Philodendron, a plant with exotic foliage often used by florists.
 - Ivy, an exceptionally vigorous creeper.

- · Ficus, a plant that absorbs heat and releases mois-
- Dracaena, a very resistant plant also called "dragon tree."
- Chlorophytum, a common species often referred to as "spider plant."
- Aloe, whose many virtues are recognized in herbal medicine.

Aglaonema, an easy-to-care-for houseplant.

To boost your air quality, choose at least two or three species and place them in every room of your home. A professional horticulturist will be able to tell you how to

care for them properly. 4. LOOK AFTER ALL APPLIANCES THAT **CIRCULATE AIR**

Call in a professional to inspect and clean all the heating, cooling and air circulation systems in your home. The kinds of appliances that should be serviced regularly:

- air conditioner
- dehumidifier
- air exchanger
- furnace hood
- humidifier
- heat pump



Eliminate dust, stock up on plants, sort out food items: there are many ways to create a healthier home.

5. DISINFECT SURFACES

Just because your walls, floors, furniture and appliances look clean, it does not mean that they really are. Most contaminants are invisible to the naked eye, so take the precaution of cleaning all surfaces using a suitable product. Don't forget the doorknobs!





Spring is Here!

Freshen up your home with a new look!

One of the flooring warehouses on the prairies!

Professional Installation

Available!

WE CARRY:

- All major brands of carpet plus carpets from independent carpet mills
- **Ceramic Tiles**
- Linoleum
- **Luxury Vinyl Tiles & Vinyl Plank Flooring**
- Weatherdek Vinyl Decking
- **Area Rugs**
- **Commercial Products**

HOURS OF OPERATION:

Monday - Friday: 8:30 a.m. - 5 p.m. (CLOSED NOON - 1 FOR LUNCH)

Saturday: 9 a.m. - 4 p.m. (CLOSED NOON - 1 FOR LUNCH)

See us on facebook!





Make sure it's professional. Make sure it's seen. Make sure it's The World-Spectator

We can design and print in-house posters, forms, business cards, letterheads, envelopes and so much more!

Call today for a custom quote

306.435.2445

world_spectator@sasktel.net www.world-spectator.com

For 130 years The World-Spectator has been your source to get your message out.



Ring in the spring with **A NEW BISTRO SET**

Take a table, add two chairs and voilà: you've got needs. Before you head to the stores, however, make sure yourself a bistro set. Specially designed for outdoor use, a bistro set allows you to soak up the sun and feel the fresh air from the comfort of your balcony or patio. Either on your own or with a friend, it's finally time to savour the arrival of spring, fresh lemonade or soothing tea in hand.

Patio bistro sets need to withstand the fading, rust and mould that all outdoor furniture is subjected to. They're usually built out of one of the following:

- Steel
- Aluminum
- Wicker
- Ceramic
- Resin
- Polyester Rattan
- Glass

Designed to combine functionality, durability and elegance, bistro sets are available in a variety of styles (rustic, urban, minimalist, etc.) to fit every homeowner's

to properly measure the space where you intend to set up your furniture. It would be a shame to find the perfect ensemble, only to realize that it doesn't fit on your balcony!



LEE'S **CARPET WAREHOUSE**

All Types of Flooring

Hardwood Laminate Linoleum

Carpet Ceramic Tile Vinyl Plank & Vinyl Tile

Large Selection of

Benjamin Moore **Paint**





Kitchen Craft

KitchenCraft Kitchens

613 GORDON ST. • MOOSOMIN, SK • 306-435-3906 LEESCARPET@SASKTEL.NET



Receive a POWER UPGRADE at no charge when you purchase any Palliser reclining furniture.



My Home, My Style, My Way" PALLISER.COM



27 Railway Street Redvers, Saskatchewan SOC 2H0

306.452.6309



Decorate your rockery with style

affect all variegated plants.

For a more striking effect,

variegated plants have to be

showcased. Plant them next

to species with dark green

foliage, and play with con-

trasting colours and textures.

In small spaces, opt for



Variegated plants add elegance and light to flowerbeds and rockeries.

In horticulture, a plant is said to be variegated when its foliage displays two different colours. Using colourful foliage brings elegance and light to your flowerbeds and rockeries. Here are some tips to help you show off your variegated plants to advan-

First of all, to preserve the bi-coloured foliage, you need to be very careful about respecting the needs of the plant, especially hours of sunshine, soil type and watering. You should also apply a low-nitrogen fertilizer. Remove any completely green leaves that appear as soon as you notice them; this is a phenomenon called reversion, and it can

one place may not give the desired effect. Use them to liven up shaded or semishaded areas and in planters or pots to give your deck a sophisticated look. An esthetic tip: grow golden variegated plants in white resin pots and cream-based mixes in terracotta pots.

many variegated plants in

Garden centres introduce new species of variegated plants every year in order to meet the growing demand for them. A sales associate or landscaping specialist can help you find perennials, annuals, trees, shrubs and conifers that will make your yard the envy of your neighbourhood.







Universe Satellite Sales Ltd. 520 Railway Ave. Rocanville, SK

306.645.2669 www.universesatellite.com



Glider/Rocker WITH GLIDING OTTOMAN Locking Options • All Leather WAS: \$2399.99





2-Piece Sectional Soft Cozy Fabric WAS: \$1699.99

Matching Ottoman Soft Cozy Fabric WAS: \$399.99

Max Media Unit WITH FIREPLACE WAS: \$849.99

NOW \$74999

La-Z-Boy **Rocker Recliner**

Breathable Urethane WAS: \$1249.99





Woolbrook

Media Centre

WAS: \$1679.99

Apartment Size Chest

Fabric 3-Way

Recliner

WAS: \$1229.99 NOW

WAS: \$549.99

Apartment Size Dresser/Mirror WAS: \$699.99



Oueen Size Mattress Set WAS: \$1399.99

NOW \$99999

QUEEN MATTRESS ONLY: \$599.99

Room Dividers

Assorted Styles

New Models!

New Palliser Show Room

SEE IN-STORE! SEE IN-STORE!

> /ISIT US ON FACEBOOK: KULLBERG'S FURNITURE & APPLIANCES – VIRDEN ME (NEW ITEMS ADDED WEEKLY)



FREE DELIVERY WITHIN 200 KMS • FREE SETUP • FREE DISPOSAI





Find us on **Facebook**

Financing Available 346 King Street, Virden • (204) 748-3331 WWW.KULLBERGS.CA

FINANCING OPTIONS AVAILABLE • LAYAWAY OPTIONS • ASK YOUR SALES ASSOCIATE

Understanding hardiness zones

Hardiness zones are geographical areas in which a given category of plant can successfully be grown. The concept was first developed by the United States Department of Agriculture (USDA), and countries around the world have since adapted the system to their own territories. But while hardiness zones can be quite useful, both for the casual gardener and the agricultural world, the model is far from perfect.

Hardiness zones are largely decided on a given plant's ability to survive in each zone's lowest winter temperature, without factoring in summertime data or snow cover. As a result, two areas that have similar winter temperatures but vastly different amounts of snow — or summers that have nothing in common can end up in the same zone. With so many variable factors, hardiness zones aren't always true to reality.

Furthermore, climate change is an unpredictable force that modifies weather conditions around the



world, which means that hardiness zones are always evolving. In 2012, the USDA updated its map of hardiness zones in the U.S. to reflect the warmer weather of the previous three decades, but even this newer data will likely be obsolete before long.

The bottom line is that hardiness zones are useful tools when it comes to choosing plants adapted to a certain area, but they should be taken with a grain of salt. Find out what your area's hardiness zone is, and do your own research to see how accurate — or not – the assessment actually is.

NEW ROOFS • RE-ROOFS • METAL ROOFING • SOFFITS • FASCIA • VINYL SIDING **QUALITY AND EXCELLENCE COME FIRST AND FOREMOST!**







SOUTH PRAIRIE RESIDENTIAL DESIGN

Jay Hamilton OWNER/LEAD DESIGNER 306.577.9170

SOUTHPRAIRIEDESIGN@OUTLOOK.COM SOUTHPRAIRIEDESIGN.COM



Lepine's Roofing

Specializing in Fiberglass Shingling Cedar Shakes

Call Ron at (306) 435-9714 Moosomin, SK





FIND YOUR HUSOVARNA AT




LANGENBURG, SK 306-743-2332



Husqvarna READY WHEN YOU ARE

Monday, May 1, 2017



CUSTOM PLANTING

HANGING BASKETS

PLANTERS GIFT CERTIFICATES **PERENNIALS**

MAY HOURS

Sunday Noon to 4 p.m. **Monday to Friday** 8 a.m. to 6 p.m.

Saturday 9 a.m. to 5 p.m.





Sun Patiens RED • WHITE ORANGE • PINK

BLOOMS SUMMER TO FALL



Geraniums **RED • WHITE**



Hydrangea
WHITE ANNABELLE
INCREDIBLE WHITE BLOOMSHUCK • FIRE LIGHT LITTLE LIME • LIME LIGHT



BEST

SELLER

RED ADELAIDE HOODLESS **RED EMILY CARR RED HOPE FOR HUMANITY NEVER ALONE ROSE • CAMPFIRE MORDEN BLUSH** MORDEN CENTENNIAL





Shrubs **SNOWBALL NINEBARKS** DOGWOODS **POTENTILLA BARBERRY** SPIRA Pure white, flecks of crimson & MORE! at the base of the centre **RED FERN PEONY**

















MEET SOME OF THE **PETUNIA FAMILY**

150 **YEARS OF HISTORY**

Crazytunia

RED • WHITE ORANGE • MINI SILVER OYAL VELVET • LEMOCELLO STRAWBERRY VEINVISTA BUBBLEGUM (FAVORITE) BLACK CHERRY **PURPLE PICASSO**

- Heat Tolerant Deadheading not necessary

BLACKBERRY CHEESECAKE RED BLUES

ABSOLUTELY BEAUTIFUL! Always need one for a party!

Blanket Petunia

#1 SELLER 2014 - 2016

Fast growing

Easy Wave Petunia

RED • WHITE BLUE • ROSY DAWN

Ability to go with the flow - Waves and waves masses of flowers



Vegetables CAULIFLOWER

ONION • CELERY • PEPPERS BROCCOLI • CUCUMBER WATERMELON • MUSKMELON **KALE • & MUCH MORE!**



Tomatoes

MANITOBA • SWEET MILLION TUMBLER • EARLY GIRL CELEBRITY ROMA • PATIO • SUPER FANTASTIC **NEW GIRL • HUSKY RED • SUB ARTIC STARFIRE • BETTER BOY**



Peppers HABANERO & BASKET OF FIRE - HOT, HOT, HOT Many other varieties as well **HABANERO**

PEPPERS

Horne 2017 - Carden 2017 - Car

Understanding hardiness zones



Hardiness zones are geographical areas in which a given category of plant can successfully be grown. The concept was first developed by the United States Department of Agriculture (USDA), and countries around the world have since adapted the system to their own territories. But while hardiness zones can be quite useful, both for the casual gardener and the agricultural world, the model is far from perfect.

Hardiness zones are largely decided on a given plant's ability to survive in each zone's lowest winter temperature, without factoring in summertime data or snow cover. As a result, two areas that have similar winter temperatures but vastly different amounts of snow — or summers that have nothing in common — can end up in the same zone.

With so many variable factors, hardiness zones aren't always true to reality.

Furthermore, climate change is an unpredictable force that modifies weather conditions around the world, which means that hardiness zones are always evolving. In 2012, the USDA updated its map of hardiness zones in the U.S. to reflect the warmer weather of the previous three decades, but even this newer data will likely be obsolete before long.

The bottom line is that hardiness zones are useful tools when it comes to choosing plants adapted to a certain area, but they should be taken with a grain of salt. Find out what your area's hardiness zone is, and do your own research to see how accurate — or not — the assessment actually is.

MAY 11 TO 30



Receive a
POWER UPGRADE
at no charge
when you
purchase any
Ashley reclining
furniture.



Long Knight







FURNITURE & ELECTRONICS 27 Railway Ave. Redvers, SK 306.452.6309



How to discourage cats from visiting your yard

Does it seem as though all the neighbourhood cats have turned vour backyard into their very own meeting place? Are you faced with the problem of cats eating your plants or using your flowerbeds as giant litter boxes? Here are some tips that will help you keep cats away from your yard without hurting them.

- Sprinkle your garden with citrus peel or pepper, or cover the soil with a thin layer of coffee grounds or human hair. Cats don't like these smells.
- Set up some aluminum plates that will bang together in the wind.
- Cover the soil with rough mulch, branches or small



To keep cats away from your garden, plant some garlic, onions, lemon thyme, geraniums or lavender.

- Plant types of vegetation that cats hate, such as garlic, onion, lemon thyme, geraniums or lavender.
- Install a sprinkler system with a motion detector —cats hate getting wet.
- Protect seedlings by covering them with chicken wire or a trellis.

You could also create a "cat zone." Organize a small corner of your yard especially for your four-legged visitors by planting some catnip well away from your flowerbeds. This perennial is easy to grow and attracts cats, who love to lick, chew and rub against it. As a last resort, you could use a repellent containing piperine and oil of black pepper, which is readily available in stores. This kind of product should be used with care, and you should always follow the manufacturer's instructions to the letter.




Service Technician

FREE ESTIMATES

Ph: (204) 556-2392 Fax: (204) 556-2379 kpl@rfnow.com

Harold Klassen





TREE SERVICES

Tree Trimming & Removal Services

Stump Grinding & Tree Chipping



Richard & Sharen Hogarth OWNERS & OPERATORS

RES: 306.435.2647 CELL: 306.435.9689



Monday-Saturday 9:00 a.m. - 7:30 p.m.

Succulents · Houseplants · Annuals · Perennials · Herbs Vegetable Plants • Trees & Shrubs • Large Garden Centre

Fresh Vegetables Now Available!

Fresh Vegetables

Cucumbers ready NOW

- Homemade Relish, Salsa, Pickles
- Homemade Baking
 - Local Honey
- SK Grown Wild Rice & More!

-Cornucopia **Farmers Market** OPEN Every Friday now! 1:00-6:00 p.m. Year Round

Watch our Facebook page for what's new

2 miles South of Rocanville on Highway #8 306-434-8400 • 306-434-9703 www.cornucopiagardens.ca

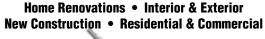
Five plants that grow anywhere



Whatever the weather, these tenacious plants are up for the challenge.

Every region in North America has its own specific weather quirk, whether it's freezing winters, scorching summers or heavy rainfall. It can be a daunting task to plan a garden when Mother Nature is so unpredictable, so here are some plants that will survive every season's tests.

Towler Construction





306.435.7595 306.435.2710

You could forget entirely about these beauties in your garden and they'd still probably find their way back year after year. Even if mould or weather gets the best of them in the summer, you can still expect an encore next spring.

These cheerful yellow flowers can withstand extreme temperatures, which explains their popularity from coast to

3. HOSTAS

You know the ones: these green, leafy plants require virtually no maintenance and are native to almost every region of North America.

4. HOLLY

Holly is often associated with Christmas time, and for good reason: it looks great all winter! With more than 400 varieties, you're sure to find a type of this berry-yielding plant that suits your garden.

5. TULIPS

These perennial bulbs are very easy to grow and care for. There are endless varieties, and thus tulips can be grown

Fairlight, SK · (306) 646-2272

Whirlpool Appliances Serta Mattresses

Serta



in many different colours and sizes. Gardeners delight in picking their hardy spring flowers. Plant bulbs in the fall and enjoy the show for many years to come!

So, no more excuses — wherever you live, grab a shovel, put on some gloves and get planting.

- Screw Piles
- Excavation
- Septic Tanks

BUYING A MOBILE HOME OR RTM? Call us to save money on your setup!

Tony Huggard • Fleming, SK spe.sask@gmail.com



Residential Carpets

- Steam Cleaning
- Encapsulation Cleaning Spot, Pet, Odor Treatment
- **Upholstery Cleaning** Carpet & Upholstery Protectant (Scotchguard)
- 306-434-7717


karllonscleaning@gmail.com www.facebook.com/ karllonscleaning

Commercial

- Carpets
- Maintenance Programs with Steam and Encapsulation to keep your carpets looking great longer
- Hard Surface Maintenance VC Tile & Tile and Grout
- Maintenance Programs to extend the life of your hard surface flooring

Janitorial

Ceiling to Floors, Boardrooms to Bathrooms All Maintenance Programs are created to suit the individual wants and needs of your business



BEST SELECTION AND PRICES OF THE YEAR!

8-ADULT **JACUZZI** HOT TUB **STARTING AT** 000 (REG: \$12,000) **ONLY**

EVERY 2 WEEKS

BRAND NEW HOT TUBS

Creasy Hot Tubs & Billiards

2500 Park Avenue • Brandon, MB 204-729-8827 or 1-877-241-9580 www.jacuzzimanitoba.ca • www.facebook.com/jacuzzimanitoba AY 10 - 1

CANAD INNS SOUTH PARKING LOT **BRANDON, MB**

Jacuzzi



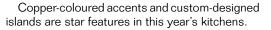
The Most Inexpensive Hot Tubs in The World.

Let Creasy's Show You The Jacuzzi Difference!











Tips for a state-of-the-art kitchen

Does your kitchen need refurbishing? Would you love to create a cutting-edge decor worthy of a decorating magazine? Draw on as many of the 2016 trends as you like and turn your kitchen into a beautiful — and functional — room that's ideal for dreaming up mouth-watering meals for family and friends. Gasps of admiration, guaranteed.

Clean lines

With its cool colours and clean lines, the 2016 kitchen has the esthetic of a laboratory, but in a good way. Islands, cabinets and countertops have smooth, gleaming surfaces on which a bare minimum of objects are placed. Similarly, storage space is optimized so all the things you don't have an immediate use for can stay out of sight. The key word: minimalism.

Nostalgic colours
Add pale touches of colour (mint green, pale pink, baby blue, lilac or butter yellow) to neutral kitchens. These pastel shades from decades past are making a comeback this year, while the vintage trend is increasingly popular. Purity, softness and comfort are the magic ingredients for a user-friendly kitchen where everyone loves to hang out.

Copper

After stainless steel, gold, chrome and bronze, designers are now going crazy over copper. To give your kitchen a modern-yet-warm feel, integrate a few elements with a copper finish or even better, solid copper. This year, copper cabinet handles and knobs, light fixtures, faucets, utensils and even appliances blend perfectly with anthracite, brown and ivory tones.

Custom islands

Today's kitchen island is no longer used exclusively for preparing meals. Now it has been transformed into a multi-purpose element that's used as an extra table or for storage. To be really up to date, furnish your kitchen with a model that has been custom designed and made by a professional. What's the ultimate island in 2016? A brightly coloured one (bottle green, orange, electric blue) standing in the centre of a kitchen decorated in classic shades of gray, white, black or beige. You'll definitely create the "wow" effect!



Plants are supplied by Vanderveens Greenhouse and Aubins Nursery
PLANTS ARE ARRIVING!

Give us a call for all of your gardening needs!

Home Building Centre

HOURS OF Monday - Friday: 8 a.m. - 6 p.m. OPERATION: Saturday: 9 a.m. - 5:30 p.m. www.homehardware.ca

Hwy #1 West, Virden, MB Phone: 204-748-2408 Fax: 204-748-3716

Morris Sales & Service







Garden 2017

Tips for installing an acrylic shower



Installing a modular shower is a renovation project that anyone can do.

Putting in a shower stall is a great way to give your bathroom a facelift. Even with a little help from a plumber, you'll still be proud to show off your newly installed acrylic shower.

The first steps are to determine the location of the shower and choose the model you want. To install a modular shower, ensure that the walls the unit will be in contact with have studs every 40 centimetres and are reinforced in the middle. Next, make sure the plumbing is suitable. If you're replacing an old shower, everything will already be in place, but if you're installing a shower in a new location, have the drain and water supply pipes installed by a licensed plumber.

Now it's time to install the base of the shower. These are usually fairly flexible. but the better quality the shower, the thicker and more solid the base. Make sure the subfloor is level. Cover the surface where the shower base will be located with mortar, taking care not to put any down the drain. While the cement is still wet, cover it with a sealing membrane. Place the base

of the shower on the wet cement, pushing it gently into the cement and making sure it's level. Anchor everything firmly and wait about 24 hours for the cement to harden.

The only thing left to do now is to install the walls and door according to the manufacturer's installation instructions. This is where you'll need the licensed plumber again, as you need to have all the fittings properly installed. And there you go: a beautiful new shower.





Service Work

FREE QUOTES

- Plumbing
- **Heating**
- **Boilers**
- **Air Conditioning**
- Water Treatment (Iron, Calcium, Manganese Removal, etc.) Well Pumps
- Septic Tanks
- Air Exchangers

FINANCING AVAILABLE FOR ALL SERVICES INCLUDING **COMPLETE BATHROOM RENOVATIONS**

- Credit check required
- No proof of income required for loans under \$15,000
- 3 12 month deferrals available Person applying for the loan must own the house the work is being performed in Call or text Bryce at 306-434-9338 for more info!

 ${\color{red}306\text{-}434\text{-}9338} \quad \textbf{bigcityplumbing@hotmail.com}$ **Bryce Mailloux**





WallB AR WEATHERSHIELD

MORE SAVINGS

Reduce your heating system

No condensation problems

by 30-40%

Don't be fooled... NOT ALL INSULATION **IS EQUAL!**

Whether you are a home owner, business owner or insulating for agricultural purposes,

WALLBAR WILL SAVE

one chance to get it right! MORE COMFORT

- Excellent acoustics –
- a quieter environment
- A draft-free environment
- WallBAR in-wall and attic insulations

MORE SAFETY

- Fire resistant, mould resistant
- Does not impose a health risk
- No "possible cause of cancer" labels

Investing in a quality insulation

product results in long-term

benefits and savings. You only have

 First building product to carry the "Environmental Choice" logo





Contact Ferrel Horn – Wapella • Moosomin – 306-435-2420 • 306-435-7778